

- COTTON
- COCUDAKL
- KAPAS

Kedia Stock & Commodities Research Pvt. Ltd.





Cotton Complex

Commodity	Expiry	Open	High	Low	Close	% Change
COTTONCANDY	30-Sep-24	57480.00	57550.00	57400.00	57470.00	0.47
COCUDAKL	20-Sep-24	3,283.00	3,345.00	3,266.00	3,315.00	0.85
COCUDAKL	20-Dec-24	2,915.00	2,934.00	2,904.00	2,915.00	-0.17
		\	- 7			
KAPAS	30-Apr-25	1,592.50	1,601.00	1,592.00	1,599.50	0.38

International Rates

Commodity	Price	Open	High	Low	% Chg
US COTTON	69.46	69.52	69.68	69.43	0.14
ZCE COTTON	13495.00	13430.00	13550.00	13430.00	0.71
ZCE COTTON YARN	19285.00	19280.00	19375.00	19170.00	1.15
USDINR	83.94	83.98	83.94	83.95	0.01

Cottoncandy prices edged up by 0.47%, closing at ₹57,470, supported by concerns over reduced acreage and tighter supply projections for the current kharif cropping season. The acreage under cotton has declined by approximately 9% to 110.49 lakh hectares (Ih) compared to 121.24 lh in the same period last year. The Cotton Association of India (CAI) estimates that the total acreage will be around 113 lh this year, down from 127 lh the previous year. This decline is primarily attributed to farmers shifting to other crops due to lower yields and higher production costs. The CAI also highlighted a potential tightness in the cotton balance sheet for the upcoming season due to higher-than-expected exports, particularly to Bangladesh, which have surged from 15 lakh bales to 28 lakh bales. India's cotton production and consumption for 2023-24 are both estimated at around 325 lakh bales. With exports at 28 lakh bales and imports at 13 lakh bales, the gap will be filled by drawing from last year's stock. In terms of global cotton production, the 2024/25 balance sheet has seen reductions in production, consumption, and stock levels, largely due to lower output in the United States and India. Global ending stocks are reduced by 5.0 million bales to 77.6 million, reflecting the overall tightness in the market. Technically, the market is under short covering, as indicated by a 0.57% drop in open interest, settling at 175 contracts while prices increased by ₹270. Cottoncandy finds support at ₹57,390, with a potential test of ₹57,320 if this level is breached. On the upside, resistance is expected at ₹57,540, and a move above this level could push prices towards ₹57,620.

Disclaimer: http://bit.ly/2ziDavw

kediaadvisory.com











Spot Rates

Commodity	Location	Price	% Chg
29 mm Cotton	राजकोट	27,273.55	-0.18
29 mm Cotton	कादी	27,130.20	0

Open Interest Snapshot

Commodity	Expiry	% Change	% Oi Change	Oi Status
COTTONCANDY	30-Sep-24	0.47	-0.57	Short Covering

Technical Chart



BUY COTTONCANDY SEP @ 57000 SL 56700 TGT 57500-57800. MCX

Trading Levels


Commodity	Expiry	Close	R2	R1	PP	\$1	\$2
COTTONCANDY	30-Sep-24	57470.00	57620.00	57540.00	57470.00	57390.00	57320.00

Disclaimer: http://bit.ly/2ziDavw











Spot Rates

Commodity	Location	Price	% Chg
Cotton Seed Oilcake	आकोला	3,140.40	0.57
Cotton Seed Oilcake	कादी	3,139.75	-0.76

Open Interest Snapshot

Commodity	Expiry	% Change	% Oi Change	Oi Status
COCUDAKL	20-Sep-24	0.85	-0.91	Short Covering
COCUDAKL	20-Dec-24	-0.17	-2.47	Long Liquidation

Technical Chart



SELL COCUDAKL SEP @ 3380 SL 3430 TGT 3320-3280. NCDEX

Trading Levels

Commodity	Expiry	Close	R2	R1	PP	\$1	\$2
COCUDAKL	20-Sep-24	3,315.00	3388.00	3309.00	3309.00	3273.00	3230.00
COCUDAKL	20-Dec-24	2,915.00	2948.00	2918.00	2918.00	2902.00	2888.00

Disclaimer: http://bit.ly/2ziDavw













Spot Rates

Commodity	Location	Price	% Chg
Kapas	राजकोट	1,546.80	-0.06
Kapas	कादी	1,526.45	0

Open Interest Snapshot

Commodity	Expiry	% Change	% Oi Change	Oi Status
KAPAS	30-Apr-25	0.38	-1.82	Short Covering

Technical Chart



SELL KAPAS APR @ 1610 SL 1625 TGT 1590-1580. NCDEX

Trading Levels

Commodity	Expiry	Close	R2	R1	PP	S 1	S 2
KAPAS	30-Apr-25	1,599.50	1607.00	1604.00	1598.00	1595.00	1589.00

Disclaimer: http://bit.ly/2ziDavw

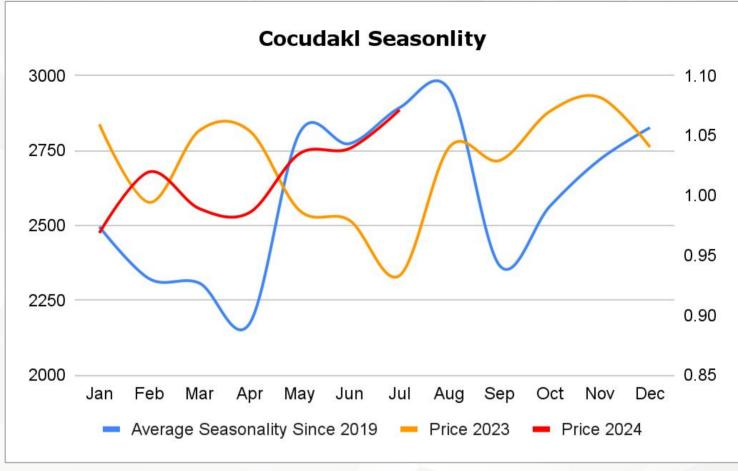


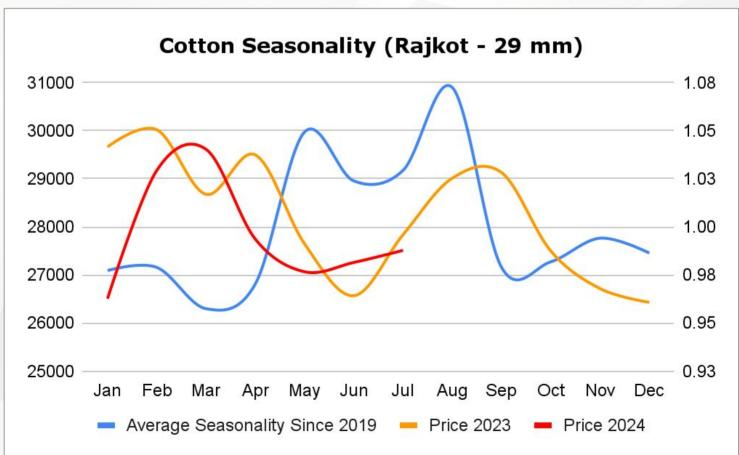














Disclaimer: http://bit.ly/2ziDavw











This Report is prepared and distributed by Kedia Stocks & Commodities Research Pvt Ltd. Our SEBI REGISTRATION NUMBER - INH000006156. for information purposes only. The recommendations, if any, made herein are expressions of views and/or opinions and should not be deemed or construed to be neither advice for the purpose of purchase or sale through KSCRPL nor any solicitation or offering of any investment /trading opportunity. These information/opinions/ views are not meant to serve as a professional investment guide for the readers. No action is solicited based upon the information provided herein. Recipients of this Report should rely on information/data arising out of their own investigations. Readers are advised to seek independent professional advice and arrive at an informed trading/investment decision before executing any trades or making any investments. This Report has been prepared on the basis of publicly available information, internally developed data and other sources believed by KSCRPL to be reliable. KSCRPL or its directors, employees, affiliates or representatives do not assume any responsibility for or warrant the accuracy, completeness, adequacy and reliability of such information/opinions/ views. While due care has been taken to ensure that the disclosures and opinions given are fair and reasonable, none of the directors, employees, affiliates or representatives of KSCRPL shall be liable for any direct, indirect, special, incidental, consequential, punitive or exemplary damages, including lost profits arising in any way whatsoever from the information/opinions/views contained in this Report. The possession, circulation and/or distribution of this Report may be restricted or regulated in certain jurisdictions by appropriate laws. No action has been or will be taken by KSCRPL in any jurisdiction (other than India), where any action for such purpose (s) is required. Accordingly, this Report shall not be possessed, circulated and/ or distributed in any such country or jurisdiction unless such action is in compliance with all applicable laws and regulations of such country or jurisdiction. KSCRPL requires such a recipient to inform himself about and to observe any restrictions at his own expense, without any liability to KSCRPL. Any dispute arising out of this Report shall be subject to the exclusive jurisdiction of the Courts in India.



KEDIA STOCKS & COMMODITIES RESEARCH PVT LTD

Mumbai, India

SEBI REGISTRATION NUMBER - INHO00006156

For more details, please contact: +91 93234 06035 / 96195 51022

Email: info@kediaadvisory.com

Regd.Off.: 1, 2, 3 & 4, 1st Floor, Tulip Bldg, Flower Valley Complex, Khadakpada Circle, Kalyan-(W), Mumbai-421301